


meetpat Permanent

Ideal for workplaces, schools, and public spaces, ensuring continuous access to water.

- Hassle-free installation for continuous access to refreshing, filtered drinking water.
- Reliable and high-quality hydration solution for workplaces and public spaces.
- Touch-free dispensing for added convenience and adaptability in any environment.



Product features and benefits







Built to last in any busy environment

Suitable for indoor and outdoor placement.

Durable materials are designed to withstand the elements, and rigorous testing has proven a high level of durability.

High-quality design ensures long-term quality and performance, even in challenging outdoor conditions.

No electrical connection required. Just place, connect to a water source, and the unit is ready to go.



Accessible hydration

Continuous, accessibility compliant hydration for the public.

It becomes a reliable fixture, promoting hydration and serving as an essential community resource for all.



Brand and customise

Transform your space with a branded water station. Customise it to showcase your brand or offer valuable information, creating a standout feature in any location.

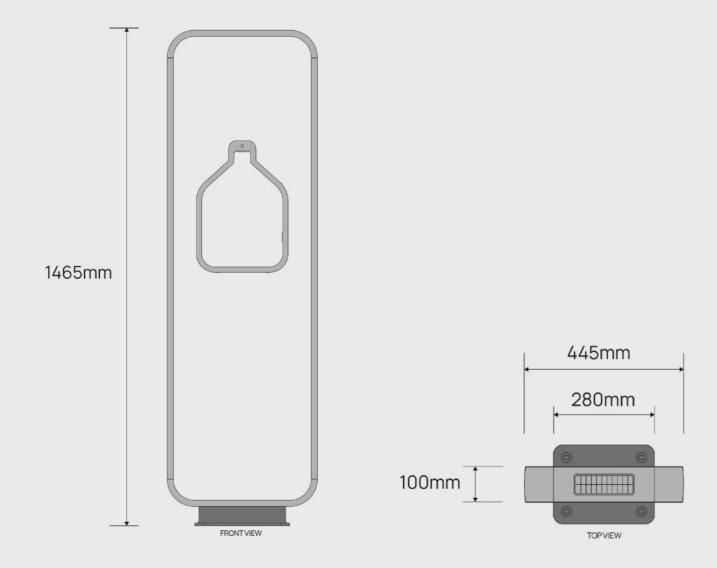
Graphics are made from polycarbonate panels with anti-graffiti protection.



Touchless technology ensuring hygienic hydration for all users.




Technical specifications



Water options

Ambient



Specifications

Dimensions WxHxD	445mm x 1465mm x 100mm
Tapware / Touch Free Sensor	Infrared sensor with impact resistant lens
	Located inside bottle refill window
	4 x AA batteries. 10,000 activations
	(2-3 years for battery life)
Water Pressure	Max. 500kPa operating pressure (5 bar)
	Min. 120kPa operating pressure (1.2 bar)g
Flow Rate	Flow rate 4.5L per minute (pressure dependent)
Working Temp	1C minimum
	38C maximum
Connectors	2 x stainless steel 1/2" threaded connectors
Power	No electrical connection required
Weight	43.5kg
Graphics Panel	Standard graphics
	Customised printing unique graphics
Recommended Filtration	Carbon block / meetpat filter
Installations requirements	
Water supply	Portable water / min pressure 1.2 bar
Power supply	N/A
Mains Waste	N/A

