


# meetpat Portable

Portable hydration solution: Perfect for events, construction sites, and versatile settings.

- Optimal solution for venues requiring convenient, filtered water, reliability, and quality assurance.
- Hassle-free hose connection for quick setup.
- Portable, touch-free water dispenser, adaptable to any location.





#### Product features and benefits







### On-the-go hydration

meetpat portable caters to evens and projects with challenging water needs. Effortlessly move the unit around, ensuring hydration where and when it's needed.

Whether it's a construction site, outdoor event or temporary setup, the portable meetpat adapts to various environments with ease.

This refill station can also be linked with other units to aid scalability for any and all events.



#### **Brand and customise**

Transform your space with a branded water station. Customise it to showcase your brand or offer valuable information, creating a standout feature in any location.

Graphics are made from polycarbonate panels with anti-graffiti protection



#### Easy to install and use

This must be the world's easiest hydration product to install. Just connect to a standard mains water tap, and you're ready to provide refreshing hydration.

No electrical connection required. Just place, connect to a water source, and the unit is ready to go.

Touch-free sensor activated dispense technology and a range of hygienic features ensure a hassle-free, refreshing experience for users.

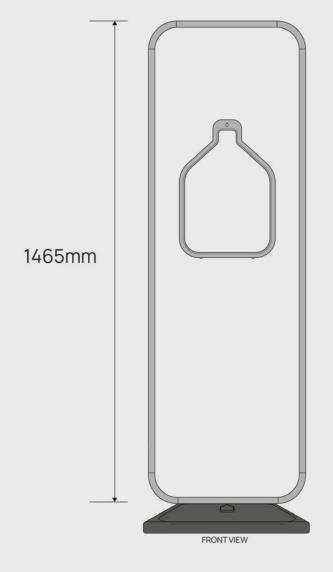
This unit can also be fitted with a LoRaWAN sensor that can be linked to track live performance and usage.

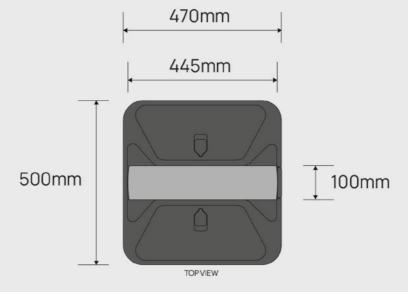


Touchless technology ensuring hygienic hydration for all users.




## Technical specifications





## Water options

_					
Λ	m	h	ı	n	•
_		u			ı



## Specifications

Dimensions W x H x D	470mm x 1565mm x 500mm (including base)		
Tapware / Touch Free Sensor	Infrared sensor with impact resistant lens		
	Located inside bottle refill window		
	4 x AA batteries. 10,000 activations		
	(2-3 years for battery life)		
Water Pressure	Max. 500kPa operating pressure (5 bar)		
	Min. 120kPa operating pressure (1.2 bar)g		
Flow Rate	Flow rate 4.5L per minute (pressure dependent)		
Working Temp	1C minimum		
	38C maximum		
Connectors	2 x stainless steel 1/2" threaded connectors		
Power	No electrical connection required		
Weight	Refill Station - 14.5kg		
	Base - 4.7kg		
	Panels - 3.2kg		
Graphics Panel	Standard graphics		
	Customised printing unique graphics		
Recommended Filtration	Carbon block / meetpat filter		
Installations requirements			
Water supply	Portable water / min pressure 1.2 bar		
Power supply	N/A		

